# HOW TO USE OUR 1-20 PROVOCATION MATS Directions -To be printed on A4 size paper,

-laminate and then -simply cut around each white border to form your round edge mats

Get young children to either write each number 1-20 on our <u>can you write this number MAT</u> - using a marker ( easy to wipe clean after each use when you laminate)

or get them to trace each number on our <u>can you trace this number 1-20 MAT</u>. ( these mats are design for kids to trace using either LOOSE PARTS, playdough or any other manipulative you have.

This pack also contains a <u>how many different ways can you make the number card MAT</u> ( set this up at your maths manipulative table with a number you would like them to learn from your existing number cards you have on hand OR one of our packs like our Reggio numbers 1-20. See how many ways they can make the number eg. number 6 - count tokens out to make the number 6, create the number 6 in writing using string, see what they can come up with, include baskets of fun loose parts and other manipulatives that they can use.

This pack also contains a <u>can you record the number using tally marks mat</u> - again either use your existing number cards you have on hand or use our reggio 1-20 cards to pick a number you would like for them to use tallys to total. TIP: try using sticks or pasta as a fun way for the child to make tally's with.

Lastly this pack contains a <u>how many different ways can you sort out the numbers mat</u>. Use your existing number cards, tokens or other number blocks you have on hand or our reggio inspired 1-20 number cards and see how many different ways children can sort them into groups eg; odd, even , high low, double digits ,see how many different ways they can think to sort them out.



#### HOW MANY DIFFERENT WAYS CAN YOU MAKE THE NUMBER ?

\*-----



#### HOW MANY DIFFERENT WAYS CAN You sort out the numbers?



℅-----







<-----
















<-----



×----










<-----



×----





<-----







-


℅-----













<-----







\*----



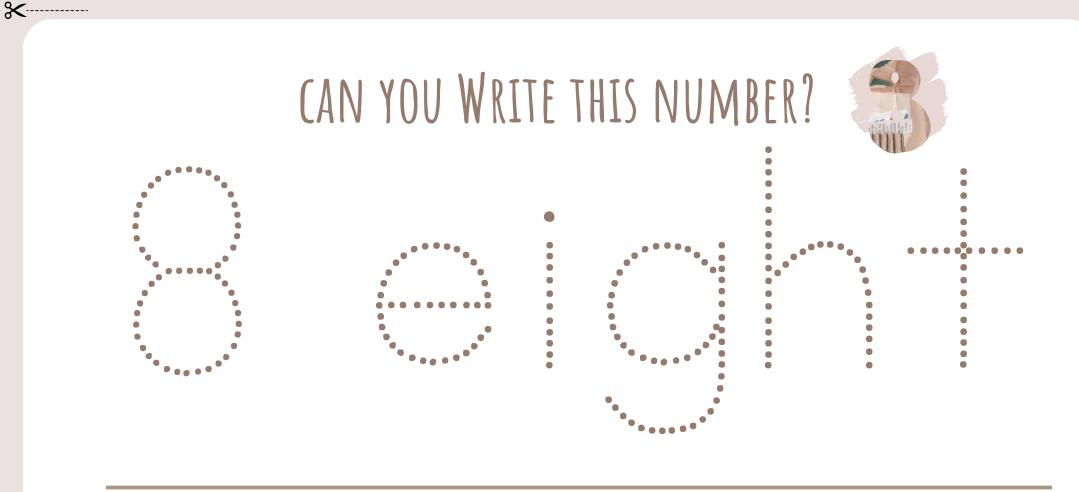













\_ \_ \_ \_ \_ \_ \_ \_ \_ \_ \_ \_ \_ \_ \_ \_

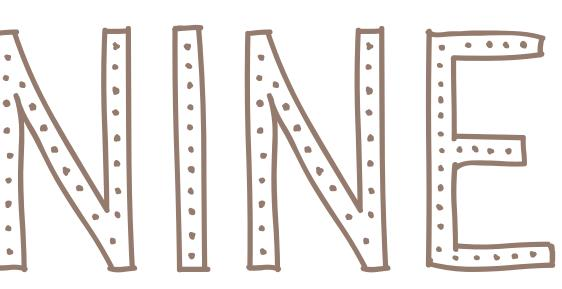
\_\_\_\_




# CAN YOU TRACE THIS NUMBER?




×----







<-----












# CAN YOU TRACE THIS NUMBER?

\*----








<-----




## CAN YOU TRACE THIS NUMBER?













<-----





. . .






<-----


•

\_ \_ \_ \_ \_ \_ \_ \_ \_ \_ \_ \_ \_ \_ \_ \_ \_ \_




ً⊁-----





.




<-----

\_ \_ \_ \_ \_ \_ \_ \_ \_ \_ \_ \_ \_
















×---










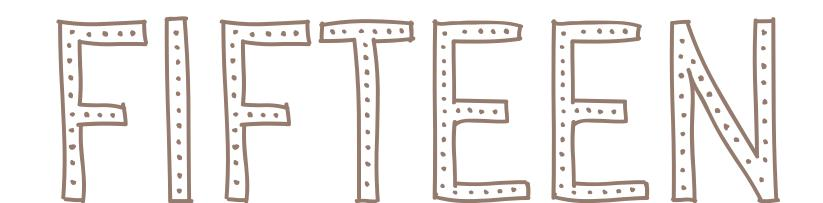


℅-----

















# CAN YOU TRACE THIS NUMBER?

\*-----









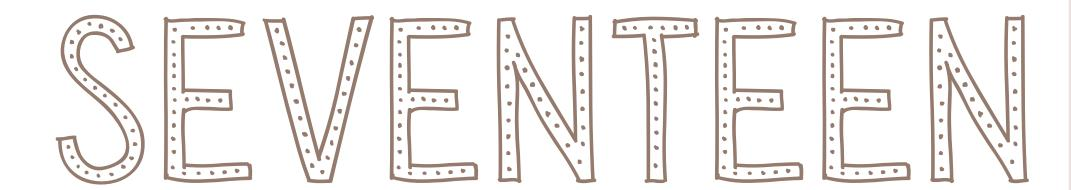
×----

\_\_\_\_

## CAN YOU TRACE THIS NUMBER?








×---










ً⊁-----







**%**---


\_ \_ \_ \_ \_ \_ \_ \_ \_ \_ \_ \_ \_ \_ \_ \_

\_ \_ \_ \_ \_ \_ \_ \_ .





<-----














 $\sim$ 

_	_	—	_	_	—	—	_	—	_	_	—	_	_	_	_	—	_





×---





# CAN YOU WRITE THIS NUMBER? 20



\*--

# Thankyou for purchasing our

Reggio Inspired

#### Scrap cut-out



What's in this pack

\* numbers 1-20 A4 size poster (landscape)

\*numbers 1-20 3-part montessori style cards

Printing instructions

print on A4 size paper \*thick cardstock works best for flashcards,posters and bunting Laminate first if desired, then simply cut out around borders to form flash cards and bunting

#### FOR MORE NATUREED RESOURCES, AND FREEBIES, JOIN OUR EMAIL LIST



ark























**%-**--

#### one



two



%--

#### three



four



⊱--

# five




Six



⊱--

#### seven



eight



⊱--



# ten



⊱-≫

## eleven



twelve



℅-

### thirteen



## fourteen





⊱-≫

## fifteen



#### sixteen



⊱-≫

#### seventeen



# eighteen



⊗--

#### nineteen



# twenty



# MY NUMBERS